

### 4.8mm BI-LEVEL LED INDICATOR

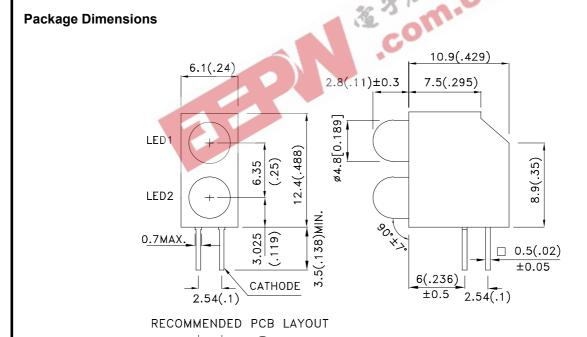
Part Number: WP73EB/2SRDA Super Bright Red

### **Features**

- PRE-TRIMMED LEADS FOR PC BOARD MOUNTING.
- COLORS CAN BE MIXED IN A SINGLE HOUSING.
- I.C. COMPATIBLE.
- BLACK CASE ENHANCES CONTRAST RATIO.
- WIDE VIEWING ANGLE.
- HIGH RELIABILITY LIFE MEASURED IN YEARS.
- UL RATING: 94V-0.
- HOUSING MATERIAL: TYPE 66 NYLON.
- RoHS COMPLIANT.

## **Description**

The Super Bright Red source color devices are made with Gallium Aluminum Arsenide Red Light Emitting Diode.



Ø0.889-4

- 1. All dimensions are in millimeters (inches).
- 2. Tolerance is ±0.25(0.01") unless otherwise noted.
- 3. Lead spacing is measured where the leads emerge from the package.4. Specifications are subject to change without notice.

2.54(.1)





SPEC NO: DSAF2086 **REV NO: V.2** DATE: MAY/21/2007 PAGE: 1 OF 4 APPROVED: WYNEC **CHECKED: Allen Liu** DRAWN: Y.L.LI ERP: 1102001998

# **Kingbright**

## **Selection Guide**

Part No.	Dice	Lens Type	lv (mcd) [2] @ 20mA		Viewing Angle [1]
		,,	Min.	Тур.	201/2
WP73EB/2SRDA	Super Bright Red (GaAlAs)	RED DIFFUSED	110	300	60°

- θ1/2 is the angle from optical centerline where the luminous intensity is 1/2 the optical centerline value.
   Luminous intensity/ luminous Flux: +/-15%.

## Electrical / Optical Characteristics at TA=25°C

Symbol	Parameter	Device	Тур.	Max.	Units	Test Conditions
λpeak	Peak Wavelength	Super Bright Red	660	4.16	nm	IF=20mA
λD [1]	Dominant Wavelength	Super Bright Red	640	30	nm	IF=20mA
Δλ1/2	Spectral Line Half-width	Super Bright Red	20	Will	nm	IF=20mA
С	Capacitance	Super Bright Red	45		pF	VF=0V;f=1MHz
VF [2]	Forward Voltage	Super Bright Red	1.85	2.5	V	IF=20mA
lR	Reverse Current	Super Bright Red		10	uA	VR = 5V

- 1.Wavelength: +/-1nm.
- 2. Forward Voltage: +/-0.1V.

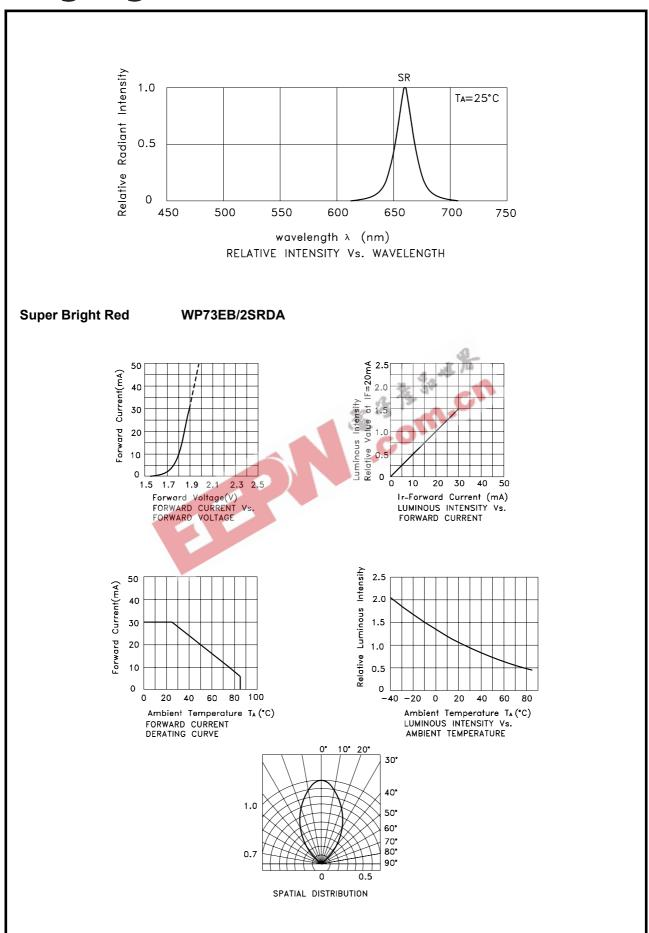
### Absolute Maximum Ratings at TA=25°C

Parameter	Super Bright Red	Units	
Power dissipation	75	mW	
DC Forward Current	30	mA	
Peak Forward Current [1]	155	mA	
Reverse Voltage	5	V	
Operating/Storage Temperature	-40°C To +85°C		
Lead Solder Temperature [2]	260°C For 3 Seconds		
Lead Solder Temperature [3]	260°C For 5 Seconds		

- 1. 1/10 Duty Cycle, 0.1ms Pulse Width.
- 2. 2mm below package base.
   3. 5mm below package base.

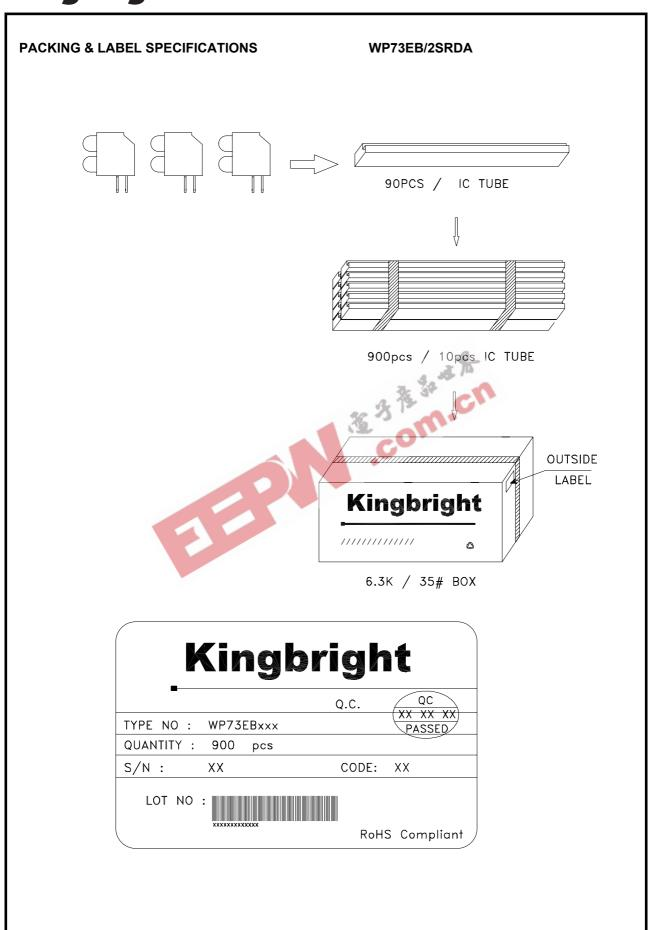
SPEC NO: DSAF2086 **REV NO: V.2 DATE: MAY/21/2007** PAGE: 2 OF 4 **APPROVED: WYNEC CHECKED: Allen Liu** DRAWN: Y.L.LI ERP: 1102001998

# **Kingbright**



SPEC NO: DSAF2086 REV NO: V.2 DATE: MAY/21/2007 PAGE: 3 OF 4
APPROVED: WYNEC CHECKED: Allen Liu DRAWN: Y.L.LI ERP: 1102001998

# Kingbright



SPEC NO: DSAF2086 APPROVED: WYNEC REV NO: V.2 CHECKED: Allen Liu DATE: MAY/21/2007 DRAWN: Y.L.LI PAGE: 4 OF 4 ERP: 1102001998