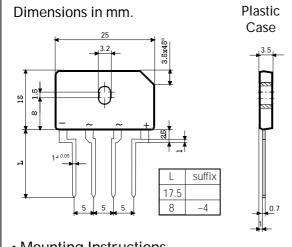



8 Amp. Glass Passivated Bridge Rectifier



- Mounting Instructions
- High temperature soldering guaranteed: 260 °C 10 sc.
- Recommended mounting torque: 8 Kg.cm.





- Glass Passivated Junction Chips.
- UL recognized under component index file number E130180.
- · Lead and polarity identifications.
- · Case: Molded Plastic.
- Ideal for printed circuit board (P.C.B.).
- High surge current capability.
- The plastic material carries U/L recognition 94 V-O.

Maximum Ratings, according to IEC publication No. 134

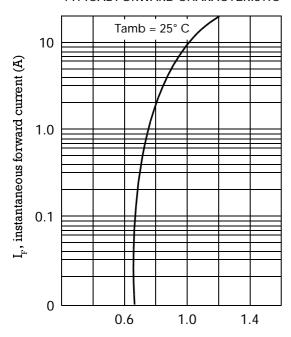
		FBI8A 5M1	FBI8B 5M1	FBI8D 5M1	FBI8G 5M1	FBI8J 5M1	FBI8K 5M1	FBI8M 5M1
V_{RRM}	Peak recurrent reverse voltage (V)	50	100	200	400	600	800	1000
V _{RMS}	Maximum RMS voltage (V)	35	70	140	280	420	560	700
I _{F(AV)}	Max. Average forward current with heatsink without heatsink	8.0 A at 100 °C 3.0 A at 40 °C						
IFSM	8.3 ms. peak forward surge current	200 A						
I ² t	Rating for fusing (t<8.3 ms.)	166 A ² sec						
VDIS	Dielectric strength (terminals to case, AC 1 min.)	1500 V						
T _j	Operating temperature range	– 55 to + 150 °C						
T _{stg}	Storage temperature range	– 55 to +150 °C						

Electrical Characteristics at Tamb = 25°C

V _F	Max. forward voltage drop per element at $I_F = 8 A$	1.0V
I _R	Max. reverse current per element at $V_{\mbox{\tiny RRM}}$	5μΑ
	MAXIMUM THERMAL RESISTANCE	
$R_{th (j-c)}$	Junction-Case. With Heatsink.	2.2 °C/W
$R_{th (j-a)}$	Junction-Ambient. Without Heatsink.	22 °C/W

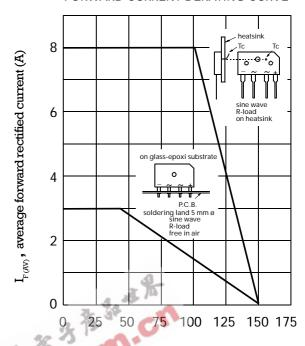


TYPICAL FORWARD CHARACTERISTIC



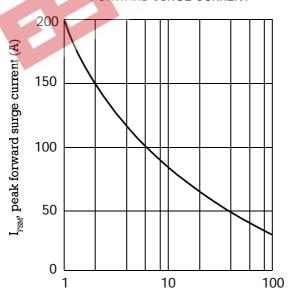
 $V_{_{\rm F}}$, instantaneous forward voltage (V)

FORWARD CURRENT DERATING CURVE



Tamb, ambient temperature (°C)

MAXIMUM NON-REPETITIVE PEAK FORWARD SURGE CURRENT



Number of cycles at 60 Hz.