

4mm SOLID STATE LAMP

WP44GD

GREEN

Features

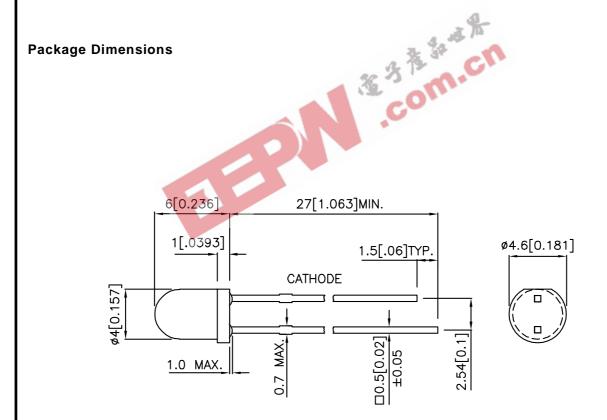
- •LOW POWER CONSUMPTION.
- •VERSATILE MOUNTING ON P.C. BOARD OR PANEL.
- ●POPULAR 4mm DIAMETER.
- •RELIABLE AND RUGGED.
- ●RoHS COMPLIANT.

Description

The Green source color devices are made with Gallium Phosphide Green Light Emitting Diode.

PAGE: 1 OF 4

ERP:1101004545



- 1. All dimensions are in millimeters (inches).
- 2. Tolerance is $\pm 0.25 (0.01\mbox{"})$ unless otherwise noted.
- Lead spacing is measured where the lead emerge from the package.
 Specifications are subject to change without notice.

SPEC NO: DSAF2366 **REV NO: V.1** DATE: APR/19/2005 APPROVED: J. Lu **CHECKED: Allen Liu DRAWN: S.H.CHEN**

Kingbright

Selection Guide

Part No.	o. Dice Lens Type		lv (mcd) @ 10mA		Viewing Angle
	2.00		Min.	Тур.	201/2
WP44GD	GREEN (GaP)	GREEN DIFFUSED	3	12	80°

Electrical / Optical Characteristics at Ta=25°C

Symbol	Parameter	Device	Тур.	Max.	Units	Test Conditions
λpeak	Peak Wavelength	Green	565		nm	IF=20mA
λD	Dominant Wavelength	Green	568		₫ nm	IF=20mA
Δλ1/2	Spectral Line Half-width	Green	30	4, 16	nm	IF=20mA
С	Capacitance	Green	15	E 34	pF	VF=0V;f=1MHz
VF	Forward Voltage	Green	2.2	2.5	V	IF=20mA
IR	Reverse Current	Green	C	10	uA	VR = 5V

Absolute Maximum Ratings at TA=25°C

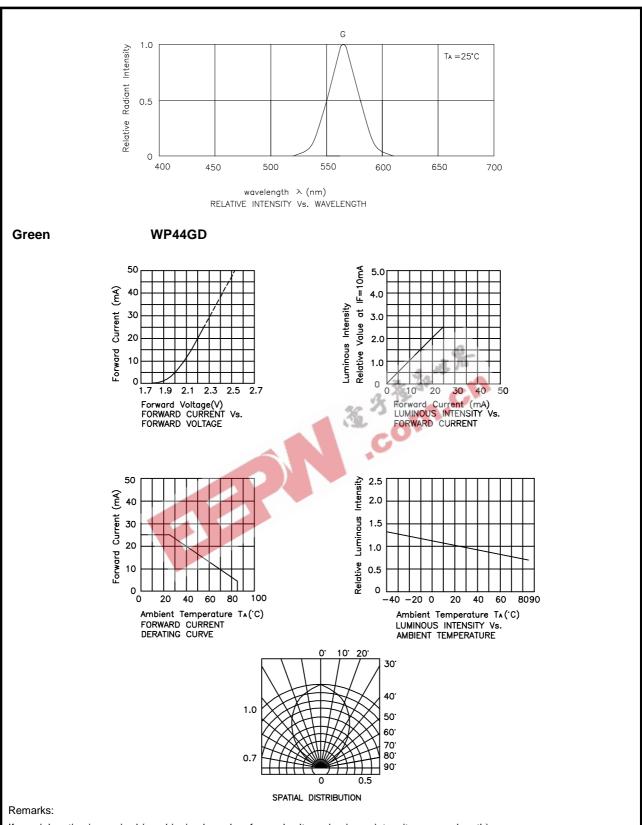
Parameter	Green	Units			
Power dissipation	105	mW			
DC Forward Current	25	mA			
Peak Forward Current [1]	140	mA			
Reverse Voltage	5	V			
Operating/Storage Temperature	-40°C To +85°C				
Lead Solder Temperature [2]	260°C For 3 Seconds				
ead Solder Temperature [3] 260°C For 5 Seconds					

- 1. 1/10 Duty Cycle, 0.1ms Pulse Width.
- 2. 2mm below package base.
 3. 5mm below package base.

SPEC NO: DSAF2366 REV NO: V.1 DATE: APR/19/2005 PAGE: 2 OF 4 APPROVED: J. Lu CHECKED: Allen Liu DRAWN: S.H.CHEN ERP:1101004545

^{1.} θ 1/2 is the angle from optical centerline where the luminous intensity is 1/2 the optical centerline value.

Kingbright



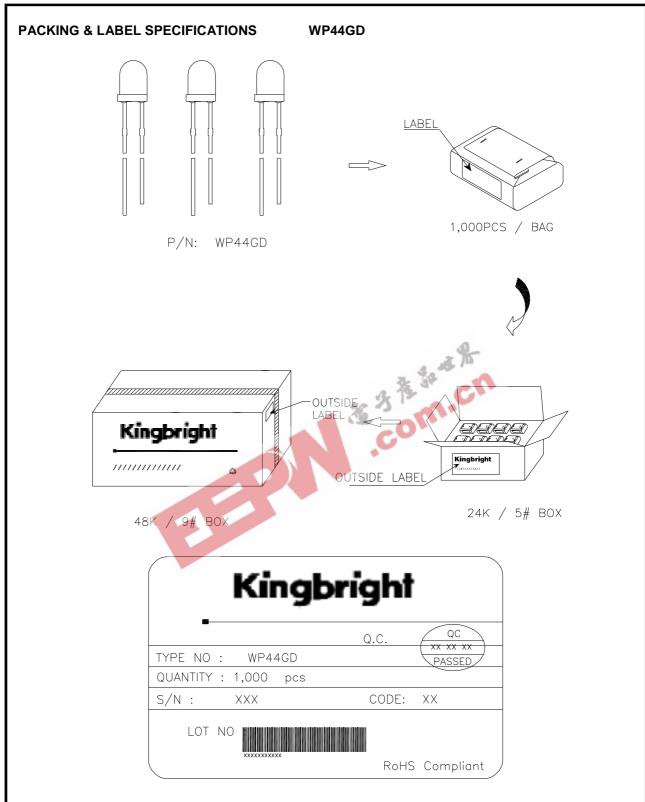
If special sorting is required (e.g. binning based on forward voltage, luminous intensity, or wavelength), the typical accuracy of the sorting process is as follows:

- 1. Wavelength: +/-1nm
- 2. Luminous Intensity: +/-15%
- 3. Forward Voltage: +/-0.1V

Note: Accuracy may depend on the sorting parameters.

SPEC NO: DSAF2366 REV NO: V.1 DATE: APR/19/2005 PAGE: 3 OF 4
APPROVED: J. Lu CHECKED: Allen Liu DRAWN: S.H.CHEN ERP:1101004545

Kingbright



Remarks

If special sorting is required (e.g. binning based on forward voltage, luminous intensity, or wavelength), the typical accuracy of the sorting process is as follows:

- 1. Wavelength: +/-1nm
- 2. Luminous Intensity: +/-15%
- 3. Forward Voltage: +/-0.1V

Note: Accuracy may depend on the sorting parameters.

 SPEC NO: DSAF2366
 REV NO: V.1
 DATE: APR/19/2005
 PAGE: 4 OF 4

 APPROVED: J. Lu
 CHECKED: Allen Liu
 DRAWN: S.H.CHEN
 ERP:1101004545